



BB65 Road

BOTTOM BRACKET

INSTALLATION

BB65 Road TO SHIMANO TWIST-FIT BB System



TRIPEAK Product NO. EMA-BB6524-SH★BR







Bearing Options

★ SB (Steel Bearing) / ★ CB (Ceramic Bearing) Bearing Size: 25 X 37 X 7mm (6805-2RS)

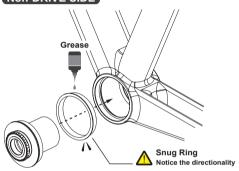
Replacement Bearing set TRIPEAK item NO. SB: EMA-HP6805-2RS / CB: EMA-JC6805-2RS



Step 1

PRESS IN

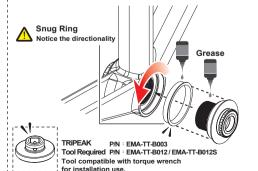
Non-DRIVE SIDE



Step 2

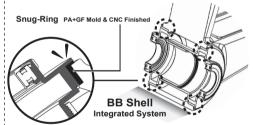
TWIST-LOCK

DRIVE SIDE Cup set lock to 45Nm

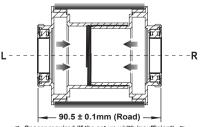


NOTICE

- To install TRIPEAK Bottom Bracket, we strongly recommend that you have a trained bicycle mechanic at your local bike shop.
- · Do not alter this product in any way as it can cause unseen damage. Any modifications to this product will void the warranty.
- Make sure with the crankset are firmly attached to the bottom bracket. Improperly attached cranks can become detached from the BB set.
- · When cleaning the bottom bracket set, only use mild soap and water. Never spray with high-pressure water. It will cause BB cup internal water ingress and influencing the bearing rolling lifetime.
- · If you have any questions or concerns about this product Please feel free to contact us. E-mail:info@tripeakbearing.com



Installed-Width



 Spacer required (If the set up width insufficient) www.tripeakbearing.com